Competitive Drill

State of California-Military Department Joint Force Headquarters Sacramento, California 1 January 2019

UNCLASSIFIED

SUMMARY OF CHANGE

CR 3-8 Competitive Drill

*This makes major changes to the 1 December 2013 edition of this regulation, without significantly changing the composition of the Cadet Corps Drill Competition program. *Moves common instructions to Chapter 1

*Changes the titles "Basic" and "Advanced" to "Squad" and "Platoon"

*Incorporates the 24-inch forward step and the 12-inch half, side and backward steps from the CACC curriculum (changed from 30-inch and 15-inch steps)

*Changes the minimum size of all squads to 5 cadets

*The Guidon Competition has been eliminated

*There are now only 3 judges per category, with an optional Uniform Inspection as a 4th Execution and Precision are combined in all categories. Sequence of Commands is tracked by another judge in addition to other items.

*Rank restrictions have been removed for Squad and Platoon Leaders and Color Guard members

*Duplicate scoresheets (with different titles) are eliminated.

*Deleted the duplicate "Sir/Ma'am/Sergeant" from the reporting statement.

*Reduced penalty points within Squad and Platoon drill competitions.

*Tie breaking is changed to first consider the unit with higher scores from Judge 1 (rather than uniform inspection).

*Option is given for Color Guards to carry either the California flag or unit (battalion or brigade) colors.

*Color Guard uniform is changed to optionally allow the color guard to wear helmets or helmet liners as headgear and for the guards to wear pistol belts.

*Individual Drill Down is opened to all cadets present who wish to compete.

*Introduces a Grizzly Division competition for Unarmed Individual Drill Down.

*Splits Armed Drill Down into Junior and Senior Division.

*Changes Armed drill sequences to end at "Order Arms" prior to dismissal, per TC 3-21.5. *Changes the command "Colors, SALUTE" to "Present, ARMS" in the Color Guard drill sequence.

*Change 1 corrects the drill sequence for Unarmed Squad Drill, deleting #46: Order Arms *Change 2 creates a Junior Division (grades 5-8) for Armed Squad and Platoon drill. If either division has fewer than 3 competing teams, the divisions will be combined into one.



STATE OF CALIFORNIA- MILITARY DEPARTMENT CALIFORNIA CADET CORPS 10 Sonoma Ave, Bldg 1301 Camp San Luis Obispo, California 93405

CACC-AXO

26 February 2019

MEMORANDUM FOR All California Cadet Corps personnel and units

SUBJECT: Change #1 to CR 3-8, dated 1 January 2019

Effective immediately, Cadet Regulation 3-8 is amended as follows:

 APPENDIX B is amended, deleting #46 (Order Arms), and changing #47 (Dismissed) to be #46.

2. Proponent for this change is AXO, CACC.

3. File this change in front of the regulation in all regulation binders.

/signed electronically/ MICHAEL J. SMITH LTC, CACC Assistant Executive Officer





CACC-XO

1 February 2023

MEMORANDUM FOR All California Cadet Corps Personnel and Units

SUBJECT: Change #2 to CR 3-8, dated 1 January 2019

1. Effective immediately, the following changes are added to CR 3-8:

Chapter 2, paragraph 2-1.a.(3) is changed to read:

(3) Junior Division Armed Squad – consisting of no less than 5 cadets plus a leaders and no more than 11 cadets plus a leader. All junior division cadets must be in grades 8 and below. There are no rank limitations for the squad.

Add to Chapter 2, paragraph 2-1.a:

(4) Senior Division Armed Squad – consisting of no less than 5 cadets plus a leaders and no more than 11 cadets plus a leader. All senior division cadets must be in grades 9 and above. There are no rank limitations for the squad.

(5) If either armed squad division at a state level drill competition has fewer than 3 competing squads, the divisions will be combined into one. Brigades may proceed with fewer than 3 competing squads in order to select a winner to proceed to state level competition.

Chapter 3, paragraph 3-1.a.(3) is changed to read:

(3) Junior Division Armed Platoon – consisting of exactly two squads of no less than 5 cadets each and no more than 12 cadets each, plus a platoon leader. Minimum armed platoon size is therefore 11 and maximum is 25. All junior division cadets must be in grades 8 and below. There are no rank limitations for the platoon.

Add to Chapter 3, paragraph 3-1.a:

(4) Senior Division Armed Platoon – consisting of exactly two squads of no less than 5 cadets each and no more than 12 cadets each, plus a platoon leader. Minimum armed platoon size is therefore 11 and maximum is 25. All senior division cadets must be in grades 9 and above. There are no rank limitations for the platoon.

(5) If either armed platoon division at a state level drill competition has fewer than 3 competing platoons, the divisions will be combined into one. Brigades may proceed with fewer than 3 competing platoons in order to select a winner to proceed to state level competition.

 Point of Contact for this change is COL Grace Edinboro, HQ CACC S3, at grace.edinboro@cacadets.org.

(1) A

MICHAEL J. SMITH COL, CACC Executive Officer

State of California – Military Department Joint Force Headquarters Headquarters, California Cadet Corps Sacramento, California

Effective 1 January 2019

Competitive Drill

DAVID S. BALDWIN Major General The Adjutant General

Official:



GRACE E. EDINBORO Colonel, CACC Executive Officer

History. This regulation is a major revision to a previously published regulation.

Summary. This regulation provides This regulation provides guidance for the conduct of regimental, brigade, and state-level competitive drill events within the California Cadet Corps.

Applicability. This regulation applies to all units organized within the California Cadet Corps.

Proponent and exception authority. The proponent of this regulation is the Executive Officer, CACC. The proponent has the authority to approve exceptions or waivers to this

regulation that are consistent with controlling law and regulations. The proponent may delegate this approval authority, in writing, to a field-grade man- day staff officer or State Projects Officer. Activities or units may request a waiver to this regulation by providing full justification that includes a full analysis of the expected All waiver requests will be endorsed benefits. by the senior commandant officer of the requesting activity or unit and forwarded through their higher headquarters to the policy proponent.

Supplementation. Supplementation of this regulation and establishment of command and local forms are prohibited without prior approval, in writing, from the Executive Officer, California Cadet Corps. Send a draft copy of each supplement to – Youth Programs, California Cadet Corps, ATTN: Executive Officer, Building 1301, Camp San Luis Obispo, CA.

Suggested improvements. Users are invited to send comments and suggested improvements in memorandum form directly to the address listed above.

Distribution. This publication is available in electronic media only and is intended for all levels of the California Cadet Corps organization and is authorized for public distribution. Printed copies of this publication may be provided, within budget limitations, at the discretion of the Joint Force Headquarters. Contents (Listed by paragraph and page number)

Chapter 1, Introduction

- 1-1. Purpose and Authority, page 1
- 1-2. References, page 1
- 1-3. Responsibilities, page 1
- 1-4. Policies and Procedures, page 1
- 1-5. Judging, page 2

Chapter 2, Unarmed and Armed Squad Drill

- 2-1. General, page 4
- 2-2. Standard Sequences, *page 4*
- 2-3. Policies & Procedures, page 4
- 2-4. Judging, page 4

Chapter 3, Unarmed and Armed Platoon Drill

- 3-1. General, page 5
- 3-2. Standard Sequences, page 5
- 3-3. Policies & Procedures, page 5
- 3-4. Judging, page 5

Chapter 4, Color Guard

- 4-1. General, page 6
- 4-2. Standard Sequence, page 7
- 4-3. Judging, page 7

Chapter 5, Exhibition Drill

5-1. General, *page* 8 5-2. Judging, *page* 9

Chapter 6, Individual Drill Down

6-1. General, *page 10*6-2. Judging, *page 11*

Appendices

- A Unarmed Squad Sequence, page 12
- B Armed Squad Sequence, page 13
- C Unarmed Platoon Sequence, page 14
- D Armed Platoon Sequence, page 15
- E Color Guard Sequence, page 16
- F Scoresheets, page 17 Judge 1: Execution & Precision, Unarmed Squad, page 18 Judge 1: Execution & Precision, Armed Squad, page 19 Judge 1: Execution & Precision, Unarmed Platoon, page 20 Judge 1: Execution & Precision, Armed Platoon, page 21 Judge 1: Execution & Precision. Color Guard, page 22 Judge 2: Cadence & Alignment, Squad, Platoon, & Color Guard, page 23 Judge 3: Sequence of Commands & Drill Commander, Squad & Platoon, page 24
 - Judge 3: Sequence of Commands & Penalties, Color Guard, *page 25* Judge 4: Uniform Inspection, *page 26*
 - All Judges: Exhibition Drill, *page 27* Final Score Tally: Squad & Platoon, *page 28* Final Score Tally: Color Guard, *page 29*

Chapter 1 Introduction

1-1. Purpose and Authority.

Sections 508 and 509, California Military and Veteran's Code, provide that members of the California Cadet Corps shall use training manuals adopted by the United States Army and that the Adjutant General may prescribe activities that promote the morale of cadets. The competitive drill program of the California Cadet Corps allows the Adjutant General and California Cadet Corps leadership to evaluate the quality of military drill instruction being provided to cadets. The competitive drill program also promotes cadet morale and unit esprit de corps. This regulation sets forth guidance on how the California Cadet Corps State Headquarters shall conduct competitive drill. Regiments and brigades are not required to follow this guidance in the conduct of regimental or brigade drill competitions; however, doing so would best prepare cadet individuals and teams for participation in the state level competition.

1-2. References.

a. Reference the most recent publication of United States Army Field Manual 3-21.5 and all applicable changes, along with the published California Cadet Corps Curriculum on drill (M3, M7).

b. There are three exceptions to the protocols outlined in FM 3-21.5.

(1) Platoon commanders for competition sequences will be considered platoon "sergeants" for the purposes of formation and will align themselves THREE steps in front of and centered on the unit when forming.

(2) CACC has established an exception to Army standards within its curriculum that Cadets will march with a 24-inch step. Half Step, Backwards steps, and side (left and right) steps will be 12 inches in length.

(3) Because only TWO squads are used for platoon drill, those squads are considered the 2^{nd} and 3^{rd} squads of a platoon when opening and closing ranks and when performing a counter column (per CACC curriculum on platoon drill).

1-3. Responsibilities.

a. HQ CACC and 10th Corps staffs. The Headquarters staff and 10th Corps cadet staff are responsible for the planning and conduct of an annual state drill competition, normally held in the Spring.

b. Brigade Advisors and cadet brigade staffs. Brigade Advisors and cadet brigade staffs are responsible for the conduct of brigade level competitions that select units to represent their respective brigades at the state level competition. Such competitions must be conducted with enough advance time to allow the brigade to submit rosters of participants to the state headquarters by the published deadlines.

c. Regimental Advisors and cadet staffs. Regimental Advisors and cadet staffs are authorized to conduct regimental drill competitions which, at the discretion of the Brigade Advisor, may be used as "preliminary" competitions for a Brigade level competition.

1-4. Policies and Procedures.

a. The following policies and procedures will be enforced.

(1) Squads and Platoons will form in a line formation with the leader three steps in front of and centered on the unit.

(2) Units will begin and are expected to end competition in a starting box which will be

designated by cones or similar marking devices. Once the command FALL IN is given, the leaders will wait before giving the second command until competition operations personnel "size" the box. The box will be sized with one cone each placed 60 inches from the 45-degree diagonal point in front of and behind the left- and right-most members of the unit. All parts of all members, less the squad/platoon leader, must end up in the box in order to avoid penalty.

(3) Team leaders will be given a training schedule upon check-in on competition day. Team leaders are responsible for reporting to the designated appropriate "check in" area at least 25 minutes before their assigned start time.

(4) The team will be escorted to the "inspection area" if there's a uniform inspection, or to the "on-deck area" if not. Once the team has begun the inspection process, they will be required to stay together as a unit until they have finished their drill competition.

(5) After the inspection they will be escorted to the "on-deck area".

(6) The competing element will not be in formation in the on-deck area. When a hand signal is given by the head judge, (who will not be on the drill pad), the team leader will report saying verbatim, "Sir/Ma'am/Sergeant, (identify brigade) "X" Brigade reporting as directed." The head judge will then direct the drill commander to fall in his/her unit and that as soon as the command "Fall In" is given that the competition will begin. The senior judge will also inform the drill commander to wait until the "drill box" has been measured before giving the second command.

(7) Units will have their elements fall in according to FM 3-21.5, having not already been in formation. To clarify this, the units will not currently be in formation and the units will move into formation centered on the drill commander when the command "FALL IN" is given. The "box" will already be in place on the drill pad. Once the unit is in formation the drill commander will give the work detail a few seconds to measure out the drill box before giving the next command.

(8). When the command "DISMISSED" is given, the competing element will move off the drill pad as quickly and as quietly as possible. Units do not need to march their unit off the drill pad since the command 'DISMISSED" has disbanded the formation.

(9) All cadets in competition must be wearing a complete Class A or B uniform, unless an exception has been granted because of supply issues at the unit. All members of a unit must be in the same uniform. The following are specifically not authorized: non-regulation shoulder cords and shoulder cord styles, other-than-CACC or authorized unit/brigade patches, scarves, gloves, shoe taps, berets (other than officially earned red or black), pistol belts, whistles, spats, helmets, or leggings.

(10) Weapons to be used for the color guard competition will be the M1, M14, or M-1903 Springfield, M4, M16, or similar style rifle. Weapons commonly referred to as "parade" or "drill" rifles are acceptable. All weapons will be demilitarized. All weapons are to be considered capable of discharging and are to be treated as such. No other weapons are authorized including sabers, swords, pistols, etc. Any breech of weapons security at any time, on or off the drill pad, (i.e. pointing a weapon at an individual) will result in the team's immediate disqualification from competition. This rule will be strictly enforced.

1-5. Judging. Scoresheets for the competitions are in Appendix F to this regulation. Any changes to the forms must be issued officially from HQ CACC at least 30 days prior to an announced competition. Platoon competition uses the scoresheets listed at the beginning of Appendix F, as appropriate.

a. Judge 1 evaluates whether each command is executed IAW FM 3-21.5, and how well each command is executed with precision. The team must perform the movements together and sharply. The unit will receive a negative score for each command executed improperly or sloppily. Judge 1's score is worth 150 out of a possible 300 total performance points for Squad and Platoon drill, 230 for Color Guard. Exhibition Drill is scored differently with all judges using the same scoresheet, averaging their scores for a total of 100 points.

b. Judge 2 evaluates the cadence and alignment of the unit. This judge evaluates whether the unit stays in step and in proper alignment between commands. This judge also records penalties for improper cadence (too fast or slow). Judge 2's score is worth 50 performance points.

c. Judge 3 evaluates compliance with the sequence out of a possible 30 performance points; going out of sequence is an automatic score of "0" from Judge 3. This judge also records penalties for commanders' use of note cards, landing outside the box, giving additional commands, etc. Finally, Judge 3 evaluates the Squad or Platoon Leader for proper positioning, commands (correct command given on the correct foot), and command voice. Commands given improperly results in a one-point decrement from the total score. Judge 3's score is worth 80 total performance points for Squad and Platoon drill, 30 for Color Guard.

d. Judge 4, when used, will conduct a uniform inspection, worth 20 points toward the 300 points total performance score for Squad and Platoon.

e. For Squad and Platoon teams, the following penalties will be assessed from the possible 300 performance points:

(1) Incorrect number of cadets - Disqualification

(2) Incorrect cadence for entire sequence – evaluated by Judge 2 - 15-point decrement. Correct cadence is 120 steps per minute.

(3) Commander uses note cards or phone to remember the sequence – evaluated by Judge 3 - 15-point decrement.

(4) Additional commands are given to get back into the box – evaluated by Judge 3 - 10-point decrement

(5) Accentuated steps (e.g. emphasizing a foot by stomping, etc.) – evaluated by Judge 3 - 20-point decrement

(6) Cadence called by someone other than the leader – evaluated by Judge 3 - 15-point decrement

(7) Marched outside competition area boundaries – evaluated by Judge 4 - 20-point decrement

(8) Didn't start or return to box - evaluated by Judge 4 - 25-point decrement

f. For Color Guards, the following penalties will be assessed from the possible 230 performance points:

(1) Wear of unauthorized uniform items - evaluated by Judge 3 - 15 points

(2) Marching out of bounds - evaluated by Judge 3 - 20 points

g. Ties, if any, will be broken using the following methods:

(1) The team with the highest Judge 1 score; if still not broken, then

(2) The team with the higher inspection score; if still not broken, then

(3) The team with the highest Judge 2 score; if still not broken, then

(4) The team with the highest Judge 3 score; if still not broken, then

(5) A "re-inspection" of the tied teams' leaders, including CACC knowledge questions in the field of Drill and Ceremonies.

Chapter 2 Armed and Unarmed Squad Drill

2-1. General.

a. The State Drill Competition will normally include the following competitions on a rectangular drill pad (preferably paved and free from debris or potential hazards) of approximately 100' X 300'.

(1) **Junior Division Unarmed Squads** – consisting of no less than 5 cadets plus a leader and no more than 11 cadets plus a leader. All junior division cadets must be in grades 8 and below. There are no rank limitations for the squad.

(2) **Senior Division Unarmed Squads** – consisting of no less than 5 cadets plus a leader and no more than 11 cadets plus a leader. All senior division cadets must be in grades 9 and above. There are no rank limitations in the squad.

(3) **Junior Division Armed Squad** – consisting of no less than 5 cadets plus a leader and no more than 11 cadets plus a leader. All junior division cadets must be in grades 8 and below. There are no rank limitations for the squad. (ch 2)

(4) **Senior Division Armed Squad** – consisting of no less than 5 cadets plus a leaders and no more than 11 cadets plus a leader. All senior division cadets must be in grades 9 and above. There are no rank limitations for the squad. (ch 2)

(5) If either armed squad division at a state level drill competition has fewer than 3 competing squads, the divisions will be combined into one. Brigades may proceed with fewer than 3 competing squads in order to select a winner to proceed to state level competition. (ch 2)

2-2. Standard Sequences.

a. <u>Unarmed Squad Drill.</u> The unarmed squad drill sequence used at state drill competition can be found at Appendix A to this regulation. The same sequence is used for both junior and senior divisions.

b. <u>Armed Squad Drill</u>. The armed squad drill sequence used at state drill competition can be found at Appendix B to this regulation.

2-3. Policies and Procedures. See paragraph 1-4.

2-4. Judging. See paragraph 1-5.

Chapter 3 Armed and Unarmed Platoon Drill

3-1. General.

a. The State Drill Competition will normally include the following competitions on a rectangular drill pad (preferably paved and free from debris or potential hazards) of approximately 100' X 300'.

(1) Junior Division Unarmed Platoon – consisting of exactly two squads of no less than 5 cadets each and no more than 12 cadets each, plus a platoon leader. Minimum platoon size is therefore 11 and maximum is 25. All Junior Division cadets must be in grades 8 and below. There are no rank limitations on the platoon.

(2) Senior Division Unarmed Platoon – consisting of exactly two squads of no less than 5 cadets each and no more than 12 cadets each, plus a platoon leader. Minimum advanced team size is therefore 11 and maximum is 25. Members of the armed squad may be grade 6 through 12. There are no rank limitations on platoon membership.

(3) Junior Division Armed Platoon – consisting of exactly two squads of no less than 5 cadets each and no more than 12 cadets each, plus a platoon leader. Minimum platoon size is therefore 11 and maximum is 25. All junior division cadets must be in grades 8 and below. There are no rank limitations for the platoon. (ch 2)

(4) Senior Division Armed Platoon – consisting of exactly two squads of no less than 5 cadets each and no more than 12 cadets each, plus a platoon leader. Minimum armed platoon size is therefore 11 and maximum is 25. All senior division cadets must be in grades 9 and above. There are no rank limitations for the platoon. (ch 2)

(5) If either armed platoon division at a state level drill competition has fewer than 3 competing platoons, the divisions will be combined into one. Brigades may proceed with fewer than 3 competing platoons in order to select a winner to proceed to state level competition. (ch 2)

3-2. Standard Sequences.

a. <u>Unarmed Platoon Drill.</u> The Unarmed Platoon drill sequence used at state drill competition can be found at Appendix C to this regulation. The same sequence is used for both junior and senior divisions.

b. <u>Armed Platoon Drill</u>. The Armed Platoon drill sequence used at state drill competition can be found at Appendix D to this regulation.

3-3. Policies and Procedures. See paragraph 1-4.

3-4. Judging. See paragraph 1-5.

4-1. General.

a. The State Drill Competition will normally include the following competitions on a rectangular drill pad (preferably paved and free from debris or potential hazards) of approximately 45' X 50'. Each Color Guard will consist of exactly 4 cadets, an American Flag Bearer, a California or Unit Flag Bearer, and two armed guards. The American Flag bearer shall be the Color Guard Commander. There is no rank restriction for cadets on the competitive color guard.

(1) Junior Division Color Guard – All junior division cadets must be in grades 8 and below.

(2) Senior Division Color Guard – All senior division cadets must be in grades 9 and above.

b. The following policies and procedures will be enforced.

(1) Color Guards must stay within competition boundaries but do not have a starting and ending box in the same way as the squad and platoon competitions.

(2) Color Guard Commanders will be given a training schedule upon check-in on competition day. Color Guard Commanders are responsible for reporting to the designated appropriate "check in" area at least 15 minutes before their assigned start time.

(3) The team will be escorted to the "on-deck area".

(4) The competing color guard will not be in formation in the on-deck area. When a hand signal is given by the head judge, (who will not be on the drill pad), the Color Guard Commander will report saying verbatim, "Sir/Ma'am/Sergeant, (identify brigade) "X" Brigade reporting as directed." The Color Guard Commander will give the scoresheets to the head judge. The head judge will then direct the commander to fall in his/her color guard and that as soon as the command "Fall In" is given that the competition will begin.

(5) Color Guards will have their elements fall in according to FM 3-21.5, having not already been in formation. To clarify this, the competitors will not currently be in formation and will move into formation on the Color Guard Commander when the command "FALL IN" is given, maintaining a dignified and respectful control of the flags.

(6) When the command "DISMISSED" is given the competitors will leave the drill pad as quickly as possible, again with dignity and respect for the flags. It is not necessary to march the unit since the command "DISMISSED" has disbanded the color guard formation.

(7) All cadets in competition must be wearing a complete Class A or B uniform. All members of a color guard must be in the same uniform. The following are specifically not authorized: non- regulation shoulder cords and shoulder cord styles, other-than-CACC or authorized unit/brigade patches, scarves, gloves, shoe taps, berets (other than officially issued red or black), whistles, spats, helmets, or leggings. The American and California flag bearers may wear flag harnesses, and the guards may wear pistol belts. Chrome or plastic helmets or helmet liners may be worn as headgear.

(8) Weapons to be used for the color guard competition will be the M1, M14, or M-1903 Springfield, M4, M16, or similar style rifle. Weapons commonly referred to as "parade" or "drill" rifles are acceptable. All weapons will be demilitarized. All weapons are to be considered capable of discharging and are to be treated as such. No other weapons are authorized including sabers, swords, pistols, etc. Any breech of weapons security at any time, on or off the drill pad, (i.e. pointing a weapon at an individual) will result in the Color Guard's immediate disqualification from competition. This rule will be strictly enforced.

4-2. Standard Sequence. The color guard sequence used at state drill competition can be found at Appendix E to this regulation. The same sequence is used for both junior and senior divisions.

4-3. Judging. Scoresheets for the color guard competitions can be found as Appendix F to this regulation.

a. Judge 1 evaluates whether each command is executed IAW FM 3-21.5, and how well each command is executed with precision. The color guard must perform the movements together and sharply. The color guard will receive a negative score for each command executed improperly or sloppily. Judge 1's score is worth 150 out of a possible 230 total performance points.

b. Judge 2 evaluates the cadence and alignment of the unit. This judge evaluates whether the color guard stays in step and in proper alignment between commands. This judge also records penalties for improper cadence (too fast or slow). Judge 2's score is worth 50 out of a possible 230 total performance points.

c. Judge 3 evaluates compliance with the sequence out of a possible 30 points toward the 230 total performance points; going out of sequence is an automatic score of "0" from Judge 4. This judge also records penalties for wear of unauthorized uniform items and going out of bounds.

d. The following penalties will be assessed from the possible 230 performance points:

- (1) Wear of unauthorized uniform items evaluated by Judge 3 15-point decrement
- (2) Marched outside competition area evaluated by Judge 3 20-point decrement
- (3) In addition, the following are causes for automatic disqualification:
 - Incorrect number of cadets (any number other than exactly four)
 - Commander Uses Note Cards to remember the sequence

f. Ties, if any, will be broken using the following methods:

- (1) The team with the highest Judge 1 score; if still not broken, then
- (2) The team with the highest Judge 2 score; if still not broken, then
- (3) The team with the highest Judge 3 score; if still not broken, then

(4) A Detailed Inspection of the tied Color Guard Commander, including CACC knowledge questions in the field of Drill and Ceremonies.

Chapter 5 Exhibition Drill

5-1. General.

a. The State Drill Competition will normally include the following competitions on a rectangular drill pad (preferably paved and free from debris or potential hazards) of approximately 100' X 300'.

(1) Junior Division exhibition – consisting of no less than 4 cadets nor more than 13 total cadets, including the leader. All junior division cadets must be in grades 8 and below. There are no rank limitations for exhibition drill.

(2) Senior Division exhibition – consisting of no less than 4 cadets nor more than 13 total cadets, including the leader. All senior division cadets must be in grades 9 and above. There are no rank limitations for exhibition drill.

b. The following policies and procedures will be enforced.

(1) Exhibition routines must be no less than three minutes nor more than five minutes, inclusive of the time to enter and exit the drill pad.

(2) There is no starting/ending box as in other competitive drill events.

(3) Exhibition drill leaders will be given a training schedule upon check-in on competition day. Team leaders are responsible for reporting to the designated appropriate "on-deck" area at least 15 minutes before their assigned start time.

(4) Once the team has checked in at the "on-deck area" the team leader will be given the blank judging forms for that unit. It will be the responsibility of the team leader to ensure that the correct information is listed on the judging forms.

(5) The competing element will not be in formation in the on-deck circle. When a hand signal is given by the head judge, (who will not be on the drill pad), the team leader will report saying verbatim, "Sir/Ma'am/Sergeant, (identify brigade) "X" Brigade reporting as directed." The team leader will give the scoresheets to the head judge. The head judge will then direct the drill commander to fall in his/her unit at which time the 3-5-minute time limit begins.

(6) FM 3-21.5 does not apply to exhibition drill; however, military bearing is part of the judging criteria and teams are reminded to adhere to the spirit of FM 3-21.5 when designing routines. The CACC Exhibition Drill competition is NOT a cheerleading competition or civilian "step team" competition and teams should design routines with that in mind. Exhibition Drill routines may be conducted with or without arms but are evaluated on the same criteria.

(7) The timing clock stops when the last team member has exited the field. Teams do not necessarily need to give the command DISMISSED.

(8) There is no uniform inspection for Exhibition Drill Teams; however, all cadets in competition must be wearing a complete Class A or B uniform. All members of a unit must be in the same uniform. The following are specifically not authorized: non-regulation shoulder cords and shoulder cord styles, other-than- CACC or authorized unit/brigade patches, scarves, gloves, shoe taps, berets (other than officially issued red or black), pistol belts, whistles, spats, helmets, or leggings.

(9) Weapons to be used for the exhibition drill competition will be the M1, M14, or M-1903 Springfield or the mocked version of the weapon. Weapons commonly referred to as "parade" or "drill" rifles are acceptable. All weapons will be demilitarized. All weapons are to be considered capable of discharging and are to be treated as such. No other weapons are authorized including sabers, swords, pistols, etc. Any breech of weapons security at any time, on or off the drill pad, (i.e. pointing a weapon at an individual) will result in the team's immediate disqualification from competition. This rule will be strictly enforced.

5-2. Judging.

a. Scoresheets for the Exhibition Drill competitions can be found as Appendix F to this regulation. Teams are evaluated by up to three judges holistically using the following criteria:

- (1) Military bearing and precision (60%)
- (2) Movement difficulty (20%)
- (3) Creativity/Originality (20%)
- b. Ties, if any, will be broken by consensus of the judges.

Chapter 6 Individual Drill Down

6-1. General.

a. All participating cadets present at a state Drill Competition will be allowed to enter the Unarmed Individual Drill Down in the category they qualify for: Grizzly Division, Junior Division, and Senior Division. They will compete unarmed and using only the following commands:

Detail, ATTENTION Parade, REST Present, ARMS Order, ARMS Left, FACE Right, FACE About, FACE Half Left, FACE Half Right, FACE (Insert #) steps to the left, MARCH (Insert #) steps to the right, MARCH (Insert #) steps forward, MARCH (Insert #) steps backward, MARCH

(1) Grizzly Division - There are no rank restrictions on participants in the Grizzly Division. Cadets must be in grades 4-5. If there are not at least 12 competitors, Grizzly Cadets will compete in the Junior Division.

(2) Junior Division – There are no rank restrictions on participants in the Junior Division. Cadets must be in grades 6-8. If there is no Grizzly competition, Grizzly Cadets may compete in Junior Division.

(3) Senior Division – There are no rank restrictions on participants in the Senior Division. Cadets must be in grades 9 and above.

b. Armed division – All participating cadets present at a state Drill Competition will be allowed to enter the Armed Individual Drill Down in Junior and Senior Divisions, <u>providing they have access to a rifle</u>. Cadets will compete with arms using only the following commands.

Port ARMS Order ARMS Right Shoulder ARMS Left Shoulder ARMS Present ARMS Right Step MARCH Left Step MARCH Right FACE Left FACE About FACE Parade REST ATTENTION (1) Junior Division – There are no rank restrictions on participants in the Junior Division. Cadets must be in grades 6-8.

(2) Senior Division – There are no rank restrictions on participants in the Senior Division. Cadets must be in grades 9 and above.

6-2. Judging.

a. The California Cadet Corps acknowledges that individual drill downs are by their nature very subjective. Minor errors can be cause for elimination while major errors may not be seen by a judge and allowed to go without penalty.

b. Judges should be selected for this event by virtue of their superior knowledge of individual drill with/without arms, ability to pay attention to detail, and capacity to judge fairly.

c. The competition will normally have the following components to it:

(1) Cadets will form in the extended rectangular formation.

(2) Practice commands called by the individual who will call commands in the actual competition (to give cadets a familiarity with the command voice of that individual and the commands that will be given.

(3) An opportunity for cadets to "clear" their individual drill area of any debris which might impact facing movements, etc.

(4) The statement, "Competition has begun" prior to the beginning of judged sessions.

(5) The statement, "Competition is suspended" while cadets are being repositioned to consolidate cadets into vacant spaces in the formation.

(6) Cadets will be tapped on the shoulder by judges when they have been eliminated; when this occurs cadets are expected to exit the formation without engaging the judge in any verbal exchange. Ideally judges will inform a dismissed cadet of the reason for the dismissal, but this is not always practical.

(7) When the group of competitors is down to ten or less, only one judge should perform the eliminations and all cadets should be in a single squad line formation.

(8) No trick commands will be given and there will be no "tricks" by giving commands in improper order.

APPENDIX A Unarmed Squad Sequence

- 1. FALL IN
- 2. Dress Right, DRESS
- 3. Ready, FRONT
- 4. Count, OFF
- 5. Close Interval, MARCH
- 6. Normal Interval, MARCH
- 7. Double Interval, MARCH
- 8. Normal Interval, MARCH
- 9. Right, FACE
- 10. Forward, March
- 11. Column Half Right, March
- 12. Change Step, MARCH
- 13. Column Half Left, MARCH
- 14. Column Right, MARCH
- 15. Column Left, MARCH
- 16. Rear, MARCH
- 17. Right Flank, MARCH
- 18. Left Flank, MARCH
- 19. Half Step, MARCH
- 20. Mark Time, MARCH
- 21. Forward, MARCH
- 22. Squad, HALT
- 23. About, FACE
- 24. Forward, MARCH
- 25. Double Time, MARCH
- 26. Quick Time, MARCH
- 27. Squad, Halt
- 28. COVER
- 29. RECOVER
- 30. Left, FACE
- 31. Four steps to the right, MARCH
- 32. Two steps backward, MARCH
- 33. One step forward, MARCH
- 34. Parade, REST
- 35. Squad, Attention
- 36. Present, ARMS
- 37. Order, ARMS
- 38. DISMISSED

APPENDIX B Armed Squad Sequence*

- 1. FALL IN
- 2. Port, ARMS
- 3. Order, ARMS
- 4. Dress Right, DRESS
- 5. Ready, FRONT
- 6. Count, OFF
- 7. Parade, REST
- 8. Squad, ATTENTION
- 9. Right, FACE
- 10. Right Shoulder, ARMS
- 11. Forward, MARCH
- 12. Column Half Right, MARCH
- 13. Change Step, MARCH
- 14. Column Half Left, MARCH
- 15. Left Shoulder, ARMS
- 16. Column Right, MARCH
- 17. Column Left, MARCH
- 18. Rear, MARCH
- 19. Right Flank, MARCH
- 20. Left Flank, MARCH
- 21. Port, ARMS
- 22. Half Step, MARCH
- 23. Forward, MARCH
- 24. Mark Time, MARCH
- 25. Squad, HALT
- 26. Forward, MARCH
- 27. Rear, MARCH
- 28. Double Time, MARCH
- 29. Quick Time, MARCH
- 30. Squad, HALT
- 31. Order, ARMS
- 32. COVER
- 33. RECOVER
- 34. Left, FACE
- 35. Four Steps to the Right, MARCH
- 36. Two Steps Backward, MARCH
- 37. One Step Forward, MARCH
- 38. Right Shoulder, ARMS
- 39. Left Shoulder, ARMS
- 40. Present, ARMS
- 41. Order, ARMS
- 42. About, FACE
- 43. Parade, REST
- 44. Squad, ATTENTION
- 45. About, FACE
- 46. DISMISSED

* Change 1 posted

Appendix C Unarmed Platoon Sequence

- 1. FALL IN
- 2. Dress Right, DRESS
- 3. Ready, FRONT
- 4. Count, OFF
- 5. Open Ranks, MARCH
- 6. Parade, REST
- 7. Platoon, ATTENTION
- 8. Close Ranks, MARCH
- 9. Right, FACE
- 10. Forward, MARCH
- 11. Column Half Right, MARCH
- 12. Change Step, MARCH
- 13. Column Half Left, MARCH
- 14. Counter Column, MARCH
- 15. Close Interval, MARCH
- 16. Forward, MARCH
- 17. Normal Interval, MARCH
- 18. Forward, MARCH
- 19. Platoon, HALT
- 20. File from the Left, MARCH
- 21. Platoon HALT
- 22. Column of Twos to the Right, MARCH
- 23. Forward, MARCH
- 24. Column Right, MARCH
- 25. Right Flank, MARCH
- 26. Left Flank, MARCH
- 27. Column, Left, MARCH
- 28. Half Step, MARCH
- 29. Mark Time, MARCH
- 30. Forward, MARCH
- 31. Counter Column, MARCH
- 32. Double Time, MARCH
- 33. Quick Time, MARCH
- 34. Rear, MARCH
- 35. Platoon, HALT
- 36. About, FACE
- 37. COVER
- 38. RECOVER
- 39. Left, FACE
- 40. Three steps to the Right, MARCH
- 41. Two steps backward, MARCH
- 42. One step forward, MARCH
- 43. Parade, REST
- 44. Platoon, ATTENTION
- 45. Present, ARMS
- 46. Order, ARMS
- 47. DISMISSED

APPENDIX D Armed Platoon Sequence

1. FALL IN

- 2. Port, ARMS
- 3. Order, ARMS
- 4. Dress Right, DRESS
- 5. Ready, FRONT
- 6. Count, OFF
- 7. Open Ranks, MARCH
- 8. Parade, REST
- 9. Platoon, ATTENTION
- 10. Close Ranks, MARCH
- 11. Right, FACE
- 12. Right Shoulder, ARMS
- 13. Forward, MARCH
- 14. Column Half Right, MARCH
- 15. Change Step, MARCH
- 16. Column Half Left, MARCH
- 17. Left Shoulder, ARMS
- 18. Counter Column, MARCH
- 19. Close Interval, MARCH
- 20. Forward, MARCH
- 21. Normal Interval, MARCH
- 22. Forward, MARCH
- 23. Platoon, HALT
- 24. Port, ARMS
- 25. File from the Left, MARCH
- 26. Platoon, HALT
- 27. Column of Twos to the Right, MARCH
- 28. Forward, MARCH

- 29. Column Right, MARCH
- 30. Right Shoulder, ARMS
- 31. Column Left, MARCH
- 32. Right Flank, MARCH
- 33. Left Flank, MARCH
- 34. Half Step, MARCH
- 35. Forward, MARCH
- 36. Mark Time, MARCH
- 37. Forward, MARCH
- 38. Counter Column, MARCH
- 39. Port, ARMS
- 40. Double Time, MARCH
- 41. Quick Time, MARCH
- 42. Rear, MARCH
- 43. Platoon, HALT
- 44. Order, ARMS
- 45. About, FACE
- 46. COVER
- 47. RECOVER
- 48. Left, FACE
- 49. Three Steps to the Right, MARCH
- 50. Two Steps Backward, MARCH
- 51. One Step Forward, MARCH
- 52. Parade, REST
- 53. Platoon, Attention
- 54. Present, ARMS
- 55. Order, ARMS
- 56. DISMISSED

Appendix E Color Guard Sequence

FALL IN At Close Interval, Dress Right, DRESS Ready, FRONT Carry, COLORS Mark Time, MARCH Forward, MARCH Right Wheel, MARCH Forward, MARCH Left Wheel, MARCH Forward, MARCH Color Guard, HALT Colors Reverse, MARCH Color Guard, HALT Forward, MARCH Right Wheel, MARCH Right Wheel, MARCH Color Guard, HALT Five steps to the right, MARCH Order, COLORS Parade, REST Color Guard, ATTENTION Carry, COLORS Present, ARMS (Commander of the Color Guard asks for permission to be dismissed) Carry, COLORS Order, COLORS DISMISSED

Appendix F Scoresheets

Many of the scoresheets are used for multiple categories. Use the indicated scoresheets for each of the named categories. Scoresheet abbreviations are on the bottom right of each scoresheet for ease of ID.

Unarmed Squad Drill: Judge 1 (US), Judge 2, Judge 3, Judge 4, Tally Sheet

Armed Squad Drill: Judge 1 (AS), Judge 2, Judge 3, Judge 4, Tally Sheet

Unarmed Platoon Drill: Judge 1 (UP), Judge 2, Judge 3, Judge 4, Tally Sheet

Armed Platoon Drill: Judge 1 (AP), Judge 2, Judge 3, Judge 4, Tally Sheet

Color Guard: Judge 1 (CG), Judge 2, Judge 3 (CG), Tally Sheet (CG)

Exhibition Drill: ED (All)

Judge 1 Execution & Precision Unarmed Squad

School:		Bde #:		Judge:	
		IMPROPER EXECUTION OR			IMPROPER EXECUTION OR
1	FALL IN	PRECISION	20	Mark Time MARCH	PRECISION
		─ ┤┣━┥	20	Mark Time, MARCH	┤┝╍┥
2	Dress Right, DRESS	─ ┤┣━┥ │	21	Forward, MARCH	┤┝╍┥
3	Ready, FRONT	`}}} 	22	Squad, HALT	
4	Count, OFF	_ 	23	About, FACE	
5	Close Interval, MARCH		24	Forward, MARCH	
6	Normal Interval, MARCH		25	Double Time, MARCH	
7	Double Interval, MARCH		26	Quick Time, MARCH	
8	Normal Interval, MARCH		27	Squad, HALT	
9	Right, FACE		28	COVER	
10	Forward, MARCH		29	RECOVER	
11	Column Half Right, MARCH		30	Left, FACE	
12	Change Step, MARCH		31	4 Steps to the Right, MARCH	
13	Column Half Left, MARCH		32	2 Steps Backward, MARCH	
14	Column Right, MARCH		33	One Step Forward, MARCH	
15	Column Left, MARCH		34	Parade, REST	
16	Rear, MARCH		35	Squad, ATTENTION	
17	Right Flank, MARCH		36	Present, ARMS	
18	Left Flank, MARCH		37	Order, ARMS	
19	Half Step, MARCH		38	DISMISSED	

Score for Judge 1 (Execution & Precision)

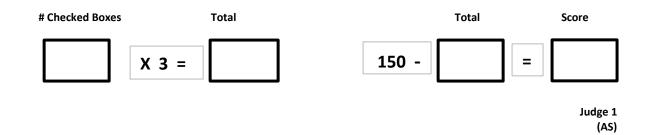


Judge 1 (US)

Judge 1 Execution & Precision Armed Squad

School:		Bde #:	-	Judge:	
		IMPROPER EXECUTION OR			IMPROPER EXECUTION OR
	I.	PRECISION		I.	PRECISION
1	FALL IN	_↓ └─┘ ↓	25	Squad, HALT	
2	Port, ARMS	_ 」 ↓	26	Forward, MARCH	
3	Order, ARMS		27	Rear, MARCH	
4	Dress Right, DRESS		28	Double Time, MARCH	
5	Ready, FRONT		29	Quick Time, MARCH	
6	Count, OFF		30	Squad, HALT	
7	Parade, REST		31	Order, ARMS	
8	Squad, ATTENTION		32	COVER	
9	Right, FACE		33	RECOVER	
10	Right Shoulder, ARMS		34	Left, FACE	
11	Forward, MARCH		35	4 Steps to the Right, MARCH	
12	Column Half Right, MARCH		36	2 Steps Backward, MARCH	
13	Change Step, MARCH		37	One Step Forward, MARCH	
14	Column Half Left, MARCH		38	Right Shoulder, ARMS	
15	Left Shoulder, ARMS		39	Left Shoulder, ARMS	
16	Column Right, MARCH		40	Present, ARMS	
17	Column Left, MARCH		41	Order, ARMS	
18	Rear, MARCH		42	About, FACE	
19	Right Flank, MARCH		43	Parade, REST	
20	Left Flank, MARCH		44	Squad, ATTENTION	
21	Port, ARMS		45	About, FACE	
22	Half Step, MARCH		46	DISMISSED	
23	Forward, MARCH				
24	Mark Time, MARCH			*Change 1 posted	

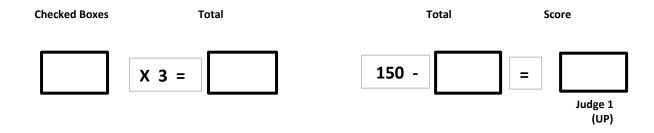
Score for Judge 1 (Execution & Precision)



Judge 1 Execution & Precision Unarmed Platoon

School:		Bde #:	-	Judge:	
		IMPROPER EXECUTION OR PRECISION			IMPROPEF EXECUTION OR PRECISION
1	FALL IN		25	Right Flank, MARCH	
2	Dress Right, DRESS		26	Left Flank, MARCH	
3	Ready, FRONT		27	Column Left, MARCH	
4	Count, OFF		28	Half Step, MARCH	
5	Open Ranks, MARCH		29	Mark Time, MARCH	
6	Parade, REST		30	Forward, MARCH	
7	Platoon, ATTENTION		31	Counter Column, MARCH	
8	Close Ranks, MARCH		32	Double Time, MARCH	
9	Right, FACE		33	Quick Time, MARCH	
10	Forward, MARCH		34	Rear, MARCH	
11	Column Half Right, MARCH		35	Platoon, HALT	
12	Change Step, MARCH		36	About, FACE	
13	Column Half Left, MARCH		37	COVER	
14	Counter Column, MARCH		38	RECOVER	
15	Close Interval, MARCH		39	Left, FACE	
16	Forward, MARCH		40	3 Steps to the Right, MARCH	
17	Normal Interval, MARCH		41	2 Steps Backward, MARCH	
18	Forward, MARCH		42	One Step Forward, MARCH	
19	Platoon, HALT		43	Parade, REST	
20	File from the Left, MARCH		44	Platoon, ATTENTION	
21	Platoon, HALT		45	Present, ARMS	
22	Column of Twos to the Right, MARCH		46	Order, ARMS	
23	Forward, MARCH		47	DISMISSED	
24	Column Right, MARCH				

Score for Judge 1 (Execution & Precision)



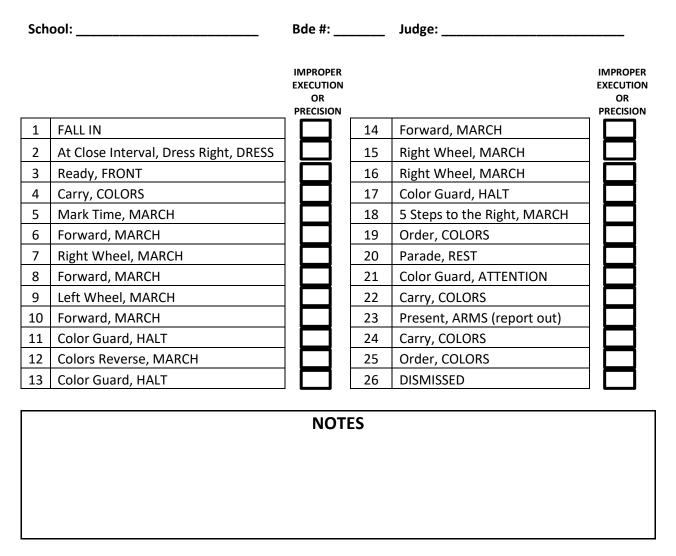
Judge 1 Execution & Precision Armed Platoon

School:		_ Bde #:	Bde #: Judge:		
		IMPROPER EXECUTION OR PRECISION			IMPROPER EXECUTION OR PRECISION
1	FALL IN		29	Column Right, MARCH	
2	Port, ARMS		30	Right Shoulder, ARMS	
3	Order, ARMS		31	Column Left, MARCH	
4	Dress Right, DRESS		32	Right Flank, MARCH	
5	Ready, FRONT		33	Left Flank, MARCH	
6	Count, OFF		34	Half Step, MARCH	
7	Open Ranks, MARCH		35	Forward, MARCH	
8	Parade, REST		36	Mark Time, MARCH	
9	Platoon, ATTENTION		37	Forward, MARCH	
10	Close Ranks, MARCH		38	Counter Column, MARCH	
11	Right, FACE		39	Port, ARMS	
12	Right Shoulder, ARMS		40	Double Time, MARCH	
13	Forward, MARCH		41	Quick Time, MARCH	
14	Column Half Right, MARCH		42	Rear, MARCH	
15	Change Step, MARCH		43	Platoon, HALT	
16	Column Half Left, MARCH		44	Order, ARMS	
17	Left Shoulder, ARMS		45	About, FACE	
18	Counter Column, MARCH		46	COVER	
19	Close Interval, MARCH		47	RECOVER	
20	Forward, MARCH		48	Left, FACE	
21	Normal Interval, MARCH		49	3 Steps to the Right, MARCH	
22	Forward, MARCH		50	2 Steps Backward, MARCH	
23	Platoon, HALT		51	One Step Forward, MARCH	
24	Port, ARMS		52	Parade, REST	
25	File from the Left, MARCH		53	Platoon, ATTENTION	
26	Platoon, HALT		54	Present, ARMS	
27	Column of Twos to the Right, MARCH		55	Order, ARMS	
28	Forward, MARCH		56	DISMISSED	

Score for Judge 1 (Execution & Precision)



Judge 1 Execution & Precision Color Guard



Score for Judge 1 (Execution & Precision)




Judge 1 CG)

Judge 2 **Cadence & Alignment** Squad & Platoon Drill & Color Guard

School: ______ Bde #: _____ Judge: _____

Competition Category: _____

Every time the Judge sees the unit using improper Cadence (not 120 Steps per Minute), out of step, or improper Alignment (dress or cover), check a box below. Max of one box per drill command.



	NOTES	

Penalty: Incorrect Cadence for the Entire Sequence = 15 points (this is counted in Final Tally, not here)



Judge 2

Judge 3 Sequence of Commands & Drill Commander **Squad & Platoon Drill** School: Judge: Bde #: _____ Competition Category: _____ 1. Monitor the sequence of commands. If the drill commander goes out of sequence, check this box: 2. Each time the drill commander does one of the following, check a box below. Max of one box per command. Not centered and 3 paces from unit Command not given on proper foot Incorrect command (wrong words, not out of sequence) Incorrect command voice 3. Penalties: **Commander Used Note Card or Phone** Transfer these Team went out of bounds penalties to the Final Tally Sheet Team stressed one foot over the other Do not tally Cadence counting by other than the commander them here Commands added to the sequence Team didn't start or return to the box # boxes checked In 2 above SCORE 80 -=

Judge 3

Judge 3 Sequence of Commands & Penalties Color Guard

School:	Bde #:	Judge:

Competition Category: _

1. Monitor the sequence of commands. If the color guard goes out of sequence, check this box:



(- 30 points if checked)

Sequence of Commands

1	FALL IN	14	Forward, MARCH
	At Close Interval,		
2	Dress Right, DRESS	15	Right Wheel, MARCH
3	Ready, FRONT	16	Right Wheel, MARCH
4	Carry, COLORS	17	Color Guard, HALT
5	Mark Time, MARCH	18	5 Steps to the Right, MARCH
6	Forward, MARCH	19	Order, COLORS
7	Right Wheel, MARCH	20	Parade, REST
8	Forward, MARCH	21	Color Guard, ATTENTION
9	Left Wheel, MARCH	22	Carry, COLORS
10	Forward, MARCH	23	Present, ARMS (report out)
11	Color Guard, HALT	24	Carry, COLORS
	Colors Reverse,		
12	MARCH	25	Order, COLORS
13	Color Guard, HALT	26	DISMISSED

2. Penalties:

Wear of unauthorized uniform items

(- 15 points)

these are counted in Final Tally, not here

Team went out of bounds



Total Penalty Points:



Judge 4 Uniform Inspection

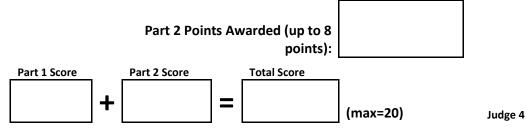
School:	Bde #:	Judge:
Competition Category:		

PART ONE: If the following are accomplished on the whole by the members of the inspected unit team, one point shall be awarded in each category for a total of 12 points. Grading each team under the same scrutiny is vital, as is respect for the individual policies of commandants regarding specific aspects of wear of the uniform. Place an "X" next to items that do not meet regulatory standards:


- Cap (garrison or baseball style) properly worn
- Brass (collar and buckle) Shined
- General Cleanliness of Uniform
- Uniform Ironed
- Haircut Requirement followed
- _____ General Personal Hygiene of Cadets
- Placement of Insignia of Grade
- White Undershirts (clean and serviceable)
- _____ Buttons properly buttoned
- CAL and CORPS insignia placed properly if worn
- Patches placed properly if worn
- Nameplates Properly placed if worn
- Ribbons in proper order of precedence and worn properly
- Medals and badges properly worn
- Belt properly worn
- Gig Line Straight
- Black Shoes
- Black Socks

Part 1 Points Awarded (up to 12):

PART TWO: 1 to 8 points will be awarded to the unit for its overall appearance and the overall impression that the team makes upon the inspector. All aspects of bearing are to be taken into consideration when awarding the score, including drill movements integral to the inspection.



All Judges Exhibition Drill

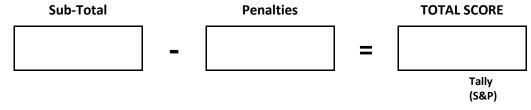


Final Score Tally Squad & Platoon Drill

School:		Bde #:	Judge:	
Competition Cate	gory:			
1. Disqualif	ication for Incorrect Numb		-12 for Squad, 11-2 checked, team is c	
Scores:	Judge 1: Execution &	Precision (mo	ax = 150)	
	Judge 2: Cadence &	Alignment (mo	ax=50)	
	Judge 3: Sequence &	Drill Commar	nder (max=80)	
	Uniform Inspection ('max=20)		
		Sub-Total Po	oints (max=300):	

Penalty Scores - Tally

Incorrect Cadence for Entire Sequence	Judge 2 (-15 points)	
Commander Used Note Card or Phone	Judge 3 (-15 points)	
Team went out of bounds	Judge 3 (-20 points)	
Team stressed one foot over the other	Judge 3 (-20 points)	
Cadence counting by other than the commander	Judge 3 (-15 points)	
Commands added to the sequence	Judge 3 (-10 points)	
Team didn't start or return to the box	Judge 3 (-25 points)	
Total Pena		
		1



Final Score Tally Color Guard

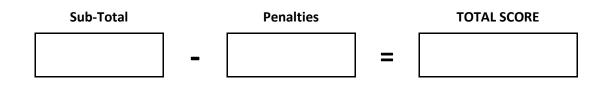
School:	Bde #:	Judge:
---------	--------	--------

Disqualification from competition: Incorrect Number of Cadets: Color Guards must have exactly 4 cadets. Disqualification from competition: Color Guard Commander uses note cards for drill sequence.

Scores:	Judge 1: Execution & Precision (max = 150)	
	Judge 2: Cadence & Alignment (max=50)	
	Judge 3: Sequence (max=30)	
	Sub-Total Points (max=230):	

Penalty Scores - Tally

Wear of Unauthorized Uniform Items	Judge 3 (-15 points)	
Color Guard went out of bounds	Judge 3 (-20 points)	
Total Penalty Points (max=35):		



Tally (CG)